

Team Feedback Results Sample Team

September 25, 2019

Summary results from 4 Team Members



This report contains a summary of your team feedback results. The report begins with the most important areas to focus on, followed by a more detailed breakdown of the results. Start by reading through the entire report to the end of the comments section. Once you have familiarized yourself with the report and your team's results, go back through the report and look for inconsistencies, patterns, and themes. Work back and forth between the numeric data and the comments as you do this.

Share this report with your entire team and engage in an open, candid discussion about the results. Do not focus on who said what. Rather, go out of your way to create a safe space where people are not afraid to share their thoughts and opinions.

As a group, identify a short list of items to work on and create an action plan based on those items. The online report includes tools that will facilitate this process.

Table of Contents

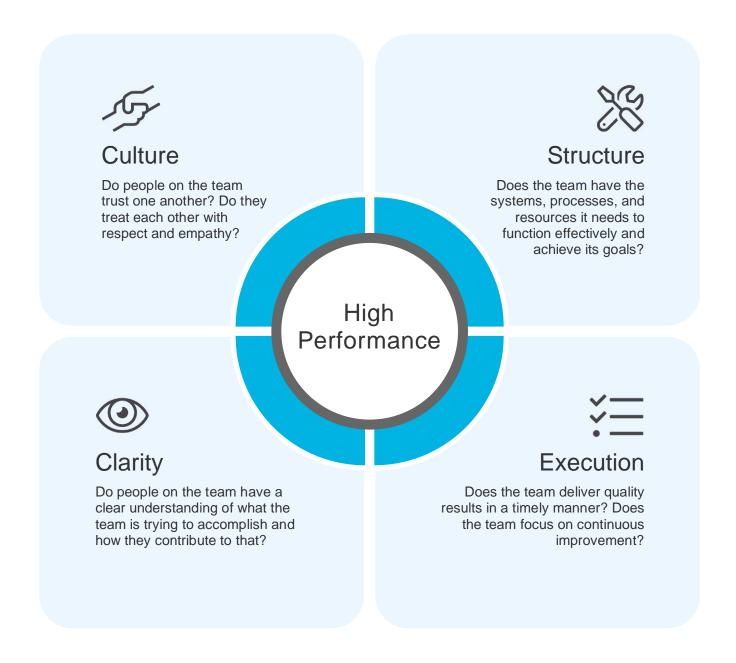
- 1 Introduction: High Performance Teams
- 2 Strengths and Opportunities
- 3 Gap Analysis
- 4 Team Effectiveness Factor Scores
- 5 Factor Breakdown
- 6 Written Comments



"Alone we can do so little; together we can do so much."

- Helen Keller

There are many ways that teams can achieve success, but the most effective teams have several key things in common. Those essential characteristics are summarized within the four primary factors of high-performance teams (shown below). These factors are based on statistical analysis and widely supported by industry research.





Building on what you are good at and on what comes naturally to you is often an effective way to be successful.

As your team creates its action plan, looks for ways that you can leverage and build on your strengths in order to achieve your team's goals.

Highest-Rated Items



****POSITIVE** is the percentage of responses that were either Strongly Agree (5) or Agree (4). The other response options were Neutral (3), Disagree (2), and Strongly Disagree (1).



Think about which of the following areas are critical to your team's success. Are any of the items listed below holding your team back?

Where possible, look for ways to leverage existing team strengths in order to improve in these areas.

Lowest-Rated Items

Transparency: Information and knowledge are shared openly on this team.	% POSITIVE 0	DIST 2.5
Trust: There is a high level of trust on this team.	% POSITIVE 0	2.5 AVG
Support: People on this team go out of their way to assist and support one another.	% POSITIVE 50	3.2 DIST AVG
Clarity: I have a clear understanding of my role and responsibilities on this team.	% POSITIVE 50	3.5
Accountability: Every person on this team is held accountable for achieving goals and meeting expectations.	% POSITIVE 50	3.5 AVG
Resources: This team has all of the resources and support it needs in order to achieve its goals.	% POSITIVE 50	3.8 DIST AVG
Learning: We consistently reflect on our successes and failures in order to learn and improve.	% POSITIVE 50	3.8 DIST AVG
Agility: On this team, we adapt quickly to changing circumstances.	% POSITIVE 75	3.5 DIST AVG

****POSITIVE*** is the percentage of responses that were either Strongly Agree (5) or Agree (4). The other response options were Neutral (3), Disagree (2), and Strongly Disagree (1).



These are areas where people on the team have differing perspectives and experiences.

Use the items on this list as opportunities for team discussions. If done the right way, candid conversations on these topics can help build trust and alignment among team members.

Consider bringing in an outside facilitator who can help the team create a psychologically safe space and guide conversations in a constructive direction.

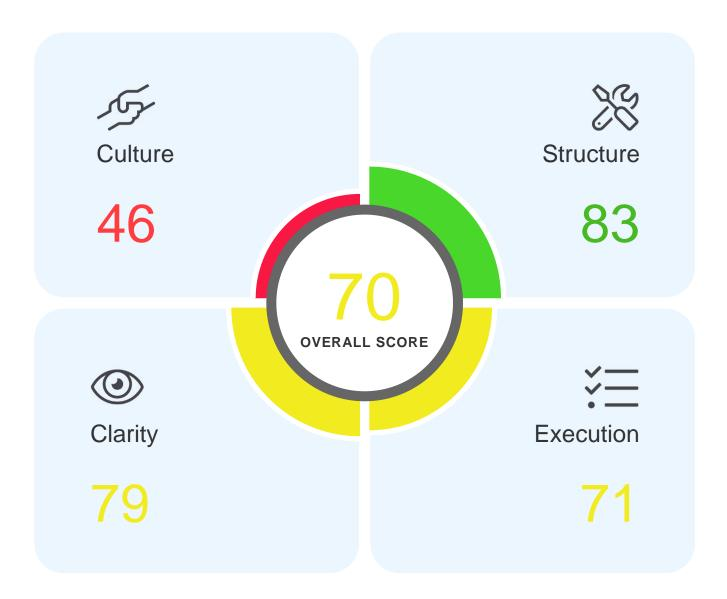
Areas of Divergence

Learning: We share what we learn with other groups in the organization so they can benefit from our experiences.	RESPONSE DISTRIBUTION	3.5 AVG	75 % POS
Learning: We consistently reflect on our successes and failures in order to learn and improve.	RESPONSE DISTRIBUTION	3.8 AVG	50 % POS
Processes: This team has established the processes and procedures it needs in order to function effectively.	RESPONSE DISTRIBUTION	3.8 AVG	75 % POS
Agility: On this team, we adapt quickly to changing circumstances.	RESPONSE DISTRIBUTION	3.5 AVG	75 % POS
Support: People on this team go out of their way to assist and support one another.	RESPONSE DISTRIBUTION	3.2 AVG	50 % POS
Resources: This team has all of the resources and support it needs in order to achieve its goals.	RESPONSE DISTRIBUTION	3.8 AVG	50 % POS
Personal Expression: We are good at bringing conflict into the open so it can be discussed and resolved.	RESPONSE DISTRIBUTION	4.2 AVG	75 % POS
Clarity: I understand how my work directly contributes to the overall success of the team.	RESPONSE DISTRIBUTION	4.2 AVG	75 % POS

"It is amazing what you can accomplish if you do not care who gets the credit."
- Harry Truman

There are many ways that teams can achieve success, but the most effective teams have several key things in common. Those essential characteristics are summarized within the four primary factors of high-performance teams (shown below). These factors are based on statistical analysis and widely supported by industry research.

Team Effectiveness Factors





Culture

Personal Expression: We are good at bringing conflict into the open so it can be discussed and resolved.	% POSITIVE 75	4.2 AVG
Reliability: People on this team follow through on their commitments.	% POSITIVE 75	4.2 AVG
Personal Expression: People with different ideas are valued on this team.	% POSITIVE 75	4.0 AVG
Support: People on this team go out of their way to assist and support one another.	% POSITIVE 50 DIST	3.2 AVG
Trust: There is a high level of trust on this team.	% POSITIVE 0 DIST	2.5 AVG
Transparency: Information and knowledge are shared openly on this team.	% POSITIVE 0 DIST	2.5 AVG

% POSITIVE is the percentage of responses that were either Strongly Agree (5) or Agree (4). The other response options were Neutral (3), Disagree (2), and Strongly Disagree (1).





Clarity



****POSITIVE*** is the percentage of responses that were either Strongly Agree (5) or Agree (4). The other response options were Neutral (3), Disagree (2), and Strongly Disagree (1).



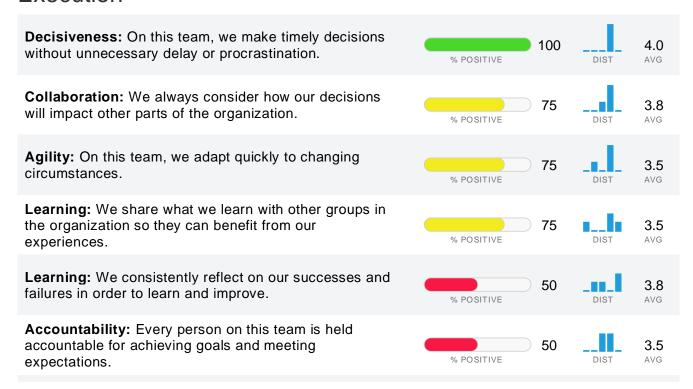
Structure



****POSITIVE*** is the percentage of responses that were either Strongly Agree (5) or Agree (4). The other response options were Neutral (3), Disagree (2), and Strongly Disagree (1).



Execution



****POSITIVE*** is the percentage of responses that were either Strongly Agree (5) or Agree (4). The other response options were Neutral (3), Disagree (2), and Strongly Disagree (1).

General Comments

What do you like most about being a part of this team?

Test comment

If you could change one thing about this team in order to help it be more effective, what would that be?

- Test comment
- Test comment

Item-Specific Comments

Please elaborate on: "We share what we learn with other groups in the organization so they can benefit from our experiences."

Sample comment